1880 matteograssi



Design by Daniel Libeskind

THE SIMPLICITY OF DESIGN INTEGRATED WITH NEW TECHNOLOGIES FOR UNIQUE COMFORT AND USABILITY.



1880 matteograssi


The Art of Leather, Made In Italy - Since 1880

A total concept seating solution,

designed to provide comfort and flexibility for today's increasingly complex airport and passenger needs.







The **Glide** is an innovative design by internationally renowned Architect and Designer **Daniel Libeksind**.

"Designed for the modern traveller, who expects a refined level of comfort and sophistication"

Daniel Libeskind

474

As Principal Design Architect for Studio Libeskind, Mr. Libeskind speaks widely on the art of architecture in universities and professional summits. His architecture and ideas have been the subject of many articles and exhibitions, influencing the field of architecture and the development of cities and culture.



X24

<u>1880</u> matteo**grass**i









Back to Back

The Glide can be provided with Back to Back supports.





Recliners



Recliner seats are available with and without tables, configurations can be provided to suit customer requirements.



Unique power integration, provides simplicity and access for all your power needs



Modules are easily swapped or replaced to provide different connection types including USB-A, USB-C, European, British and US Socket Types.

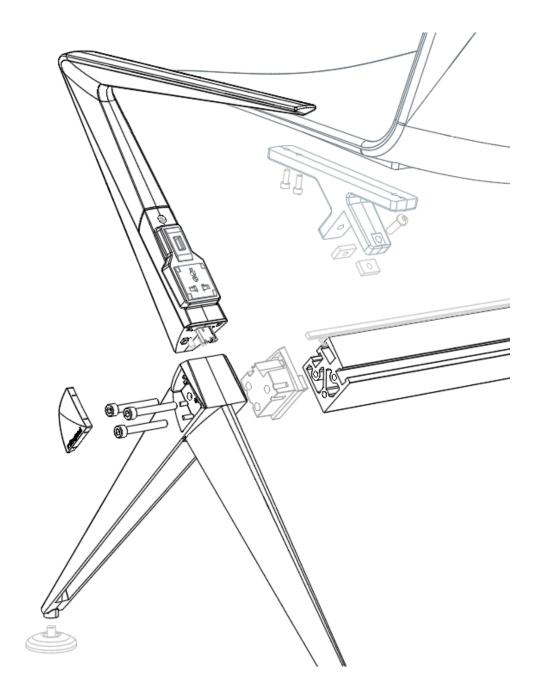


Sustainability by design

Matteograssi believes in providing sustainable and long lasting Products by design.

Our Beam Seating is designed using Aluminium to facilitate recycling and our Seat Shells are stackable for easy Transport and cost efficiency.

The Glide's structural components are easily broken down into smaller components to facilitate transportation, assembly on location and maintenance activities.





TECHNICAL DATA SHEET

GLIDE

1880 matteograssi

The Art of Leather, Made In Italy - Since 1880

Technical Data — Materials

Base: Anodised Aluminium or Powder Coated
Beam: Anodised Aluminium or Powder Coated

Seat upholstery: Coach Hide or PU (injected Polyurethane)

Seat stuffing: PU Foam with Steel Support

Tables: Table Top in PHL or Krion Solid Surface



Frame Colours

Anodised



Powder Coated



Additional custom colors (RAL) can be provided on request

Armrests



Cantilever Power Arm

- Anodised Aluminium / Powder Coated

Legs



Standard Leg

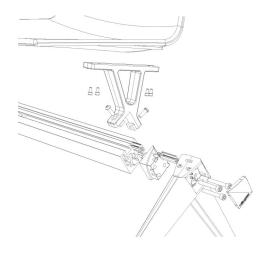
- Anodised Aluminium / Powder Coated

Table



Tables available

ADA Seat Support



Special Seat Support for ADA Seat

Upholstery Colours

Coach Hide



Bianco Puro Code 02



Giallo Cluny Code 41



Travertino
Code 9C



Biscotto
Code 17



Coloniale Code 16



Arancio Code 38



Rosso Bolero

Code 36



Agadir Code 34



Bordeaux Code 9A



Rosso Bulgaro Code 32



Testa di moro Code 65



Navy Code 88



Creta Code 19



Tortora Code 23



Avio Code 21



Blu Kobalto Code 90



Oltremare Code 96



Malachite Code 20



Grigio Nube Code 69



Antracite Code 67



Nero Code 77

Customised Colours are available on request and are subject to Minimum Order Quantities.

Material properties



All materials are **FIRERESISTANT**



Covers are guaranteed for 2 years



Our Coach Hide is extremely EASY TO Clean



Our Coach Hide is produced from COWSKIN EXCLUSIVELY OF EUROPEAN ORIGIN



Our Coach Hide is **PROCESSED IN ITALY**



Our Coach Hide is NATURAL



Our Coach Hide ensures a FEELING OF COMFORT AND QUALITY



Upholstery Colours

ΡU



Frame Red Ral 3000



Oxide Red Ral 3009



Brilliant Blue Ral 5007



Azure Blue Ral 5009



Gentian Blue Ral 5010



Light BlueRal 5012



Traffic Blue Ral 5017



Emerald Green Ral 6001



Leaf Green Ral 6002



Moss Green Ral 6005



Mouse Gray Ral 7005



Green Gray Ral 7009



Basalt Gray Ral 7012



Granite Gray Ral 7026



Fawn Brown Ral 8007



Nut Brown Ral 8011



Red Brown Ral 8012



Mahogany Brown Ral 8016



Chocolate Brown

Ral 8017

Customised Colours are available on request and are subject to Minimum Order Quantities.

Material properties



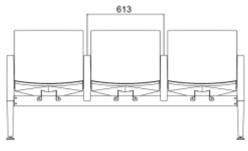
All materials are FIRERESISTANT

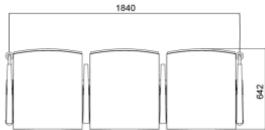


Covers are guaranteed for 2 years

Seat Structure

Dimension in mm.

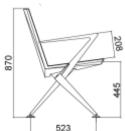




Legend:

L/W Larghezza / Length P/D Profondita / Depth H Altezza / Height

HS Altezza seduta / Seat Height



L/W P/D H HS 1,868 mm. 600 mm. 875 mm. 470 mm.

Composition

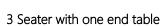






3 Seater

L/W	1,868 mm
P/D	600 mm
Н	875 mm
HS	470 mm



L/W	2,113 mm
P/D	600 mm
Н	875 mm
HS	470 mm

3 Seater with two end table

L/W	2,358 mm
P/D	600 mm
Н	875 mm
HS	470 mm







3 Seater with one table

L/W	2,180 mm
P/D	600 mm
Н	875 mm
HS	470 mm

3 Seater with one table

L/W	2,180 mm
P/D	600 mm
Н	875 mm
HS	470 mm

3 Seater with two table

L/W	2,492 mm
P/D	600 mm
Н	875 mm
HS	470 mm

Composition



4 Seater

L/W	2,467 mm
P/D	600 mm
Н	875 mm
HS	470 mm



4 Seater with one end table

L/W	2,712 mm
P/D	600 mm
Н	875 mm
HS	470 mm



4 Seater with two end table

L/W	2,957 mm
P/D	600 mm
Н	875 mm
HS	470 mm







5 Seater

L/W	3,067 mm
P/D	600 mm
Н	875 mm
HS	470 mm

5 Seater with one end table

L/W	3,312 mm
P/D	600 mm
Н	875 mm
HS	470 mm

5 Seater with two end table

L/W	3,557 mm
P/D	600 mm
Н	875 mm
HS	470 mm

Glide Back to Back



Connectors are available to configure back to back units.



Back to Back Connector Solution

Composition



Recliner 2 Seater with Table

L/W 1,700 mm P/D 1,300 mm H 1,040 mm HS 470 mm

Glide Table



Rectangular table

W 245 mmD 580 mmH 12 mm

Glide Arms



Cantilever Arm

- Anodised Aluminium

GLIDE Parts





Back to Back Connector Set

Foot Glides

- Stainless Steel
- Rubber